Capital Planning for Addressing Rural Health Needs

June 22, 2023



Dave Kleiber, Sr. Project Consultant

Capital Link

Alan Morgan, CEO

National Rural Health Association

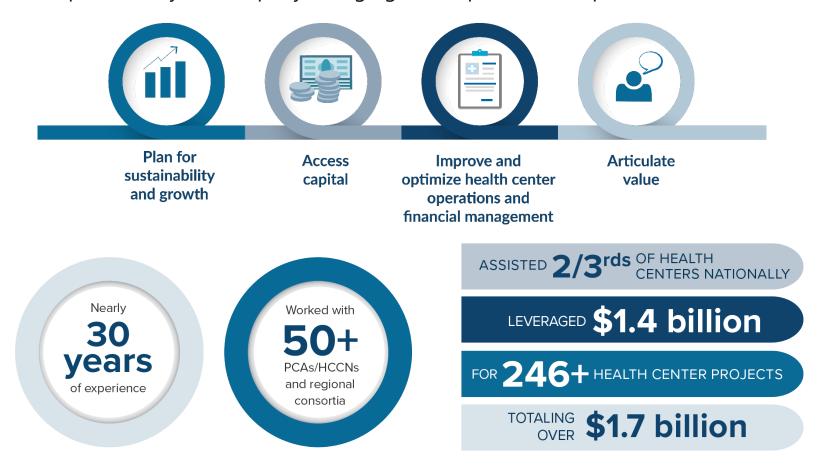
www.caplink.org

About Capital Link



Our Vision: Stronger health centers, actively building healthy communities

Our Mission: Capital Link works to strengthen community health centers—financially and operationally—in a rapidly changing marketplace. We help health centers:





The Rural Health Landscape

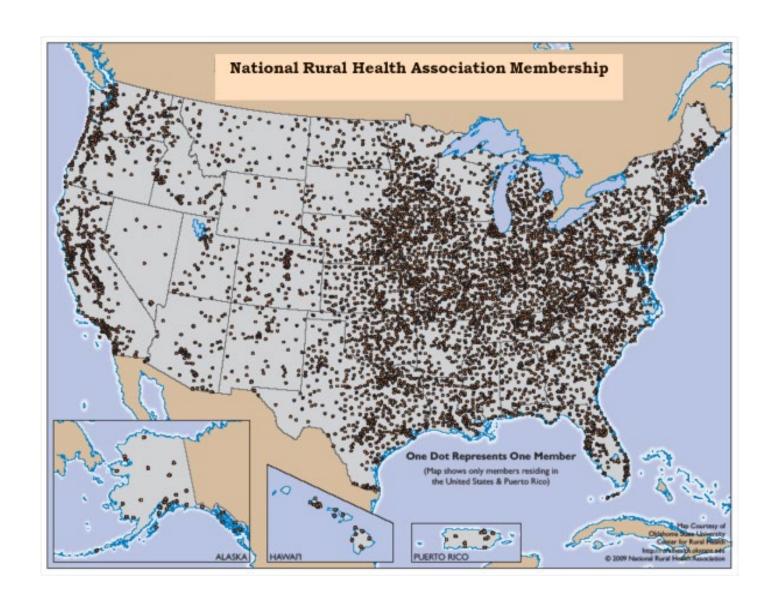
Alan Morgan CEO

May 2023





Our mission is to provide leadership on rural health issues.



The Rural Landscape





The State of Rural America

- Workforce Shortages
- Vulnerable Populations
- Chronic Poverty





Rural Population since 2015

- U.S. Census shows that population in nonmetropolitan counties remained stable from 2014 to 2022 at about 46 million.
- (2014-2018 rural adjacent to urban saw growth.)



- Strong sense of community responsibility, propensity toward collaboration (unique ways to develop and provide services needed.)
- Ability to create regional networks to provide greater access to state-of-the-art health care.
 - Institute Of Medicine "Quality through Collaboration"



- •Rural hospitals consistently outperform urban hospitals on patient experience metrics and patients often report higher levels of trust in their providers.
 - Joynt et al., 2016



- •Rural hospitals are more likely to practice patientcentered care as opposed to "more expensive" specialized care, which drives up Medicare costs.
 - Hiler 2014



- Rural hospital preform better than urban hospitals in Medicare's Hospital Value-Based Payment Program.
- Rural hospitals scored better than their urban counterparts in postoperative wound infection rates and measures of health care related to infections.
 - Joynt et al, 2016



- Patients seeking prenatal care at rural hospitals are less likely to experience potentially avoidable maternity complications.
 - · Laditka et al, 2005



- Rural home health care agencies are initiate care more quickly than their urban counterparts and typically outperform in the care process measure.
 - New York University, 2022



Rural has an Older, Sicker and Poorer Population

- The median age of adults living in rural areas is greater than those living in urban:
 - Rural: 51 years
 - Urban: 45 Years
- 18.4% of rural residents are age 65+, whereas its 14.5% in urban
- Rural areas have higher rates of several health risk factors/conditions:
 - Obesity
 - Diabetes
 - Smoking



Fragile Rural Health Safety Net

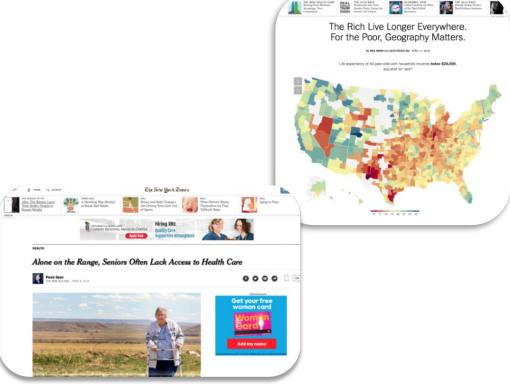
- Vulnerable populations
- Systemic workforce shortages
- Scattered populations with inherent access to care issues
- Limited resources for providers
- Inadequate Medicare, Medicaid and private insurance coverage
- Lack of Medicaid expansion and high uninsured populations
- Rural provider closures



Che New Hock Cimes

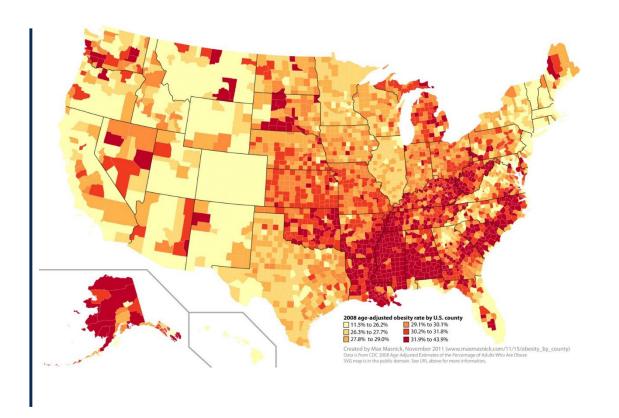
Declining Life Expectancy







Obesity rates in rural America





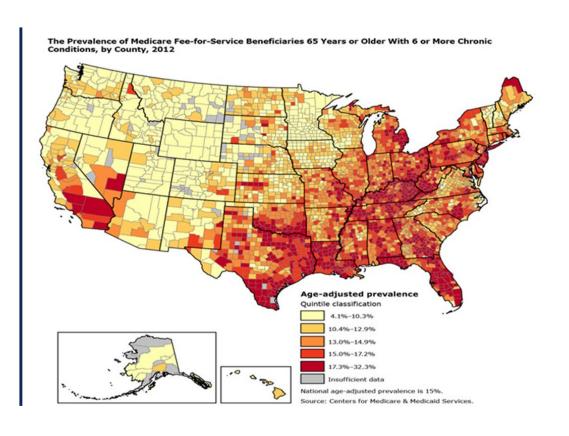
Rural Cancer Rates

(Source: Centers for Disease Control and Prevention, MMWR Series July 2017)

- Reported death rates were higher in rural areas (180 deaths per 100,000 persons) compared with urban areas (158 deaths per 100,000 persons).
- Analysis indicated that while overall cancer incidence rates were somewhat lower in rural areas than in urban areas, incidence rates were higher in rural areas for several cancers: those related to tobacco use such as lung cancer and those that can be prevented by cancer screening such as colorectal and cervical cancers.
- While rural areas have lower incidence of cancer than urban areas, they have higher cancer death rates. The differences in death rates between rural and urban areas are increasing over time.



Prevalence of Medicare Patients with 6 or more Chronic Conditions





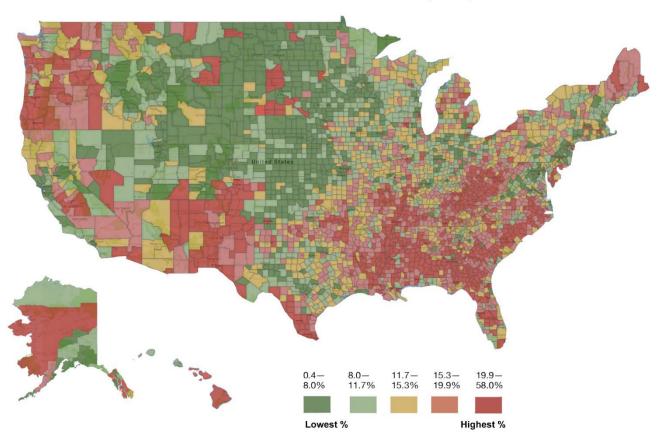




The Geography of Food Stamps

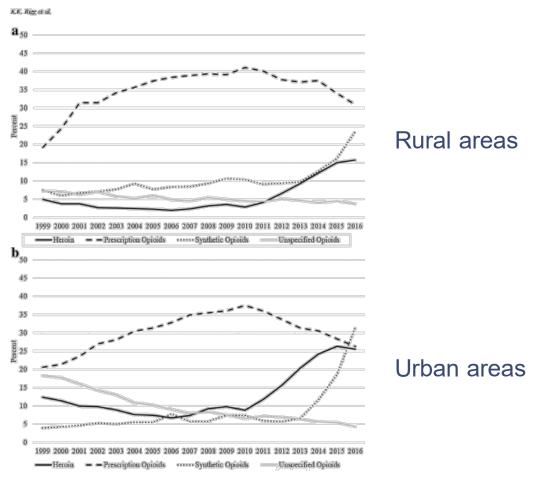


SNAP Enrollment as Percent of County Population





Opioidrelated mortality



Source: Rigg KK, Monnat SM, Chavez MN. Opioid-related mortality in rural America: Geographic heterogeneity and intervention strategies. International Journal of Drug Policy. 2018 Jul;57:119–29.



The Rural Provider Environment

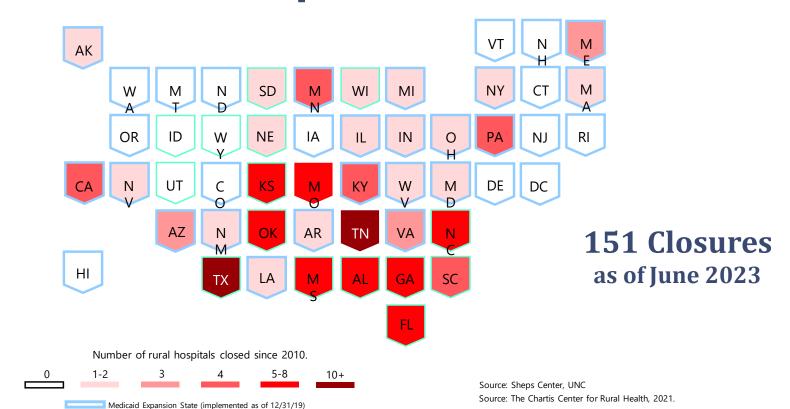
-1400 total Federally Qualified Community Health Centers

(600 rural, serve 1 in 5 rural residents)

- -5000 Rural Health Clinics
- -1300 Critical Access Hospitals
- -500 Rural Prospective Payment Hospitals



Rural Hospital Closures





Rural Population Disparity Uninsured Adults



Percentage of population served by rural hospitals that is adults under age 65 without health insurance.

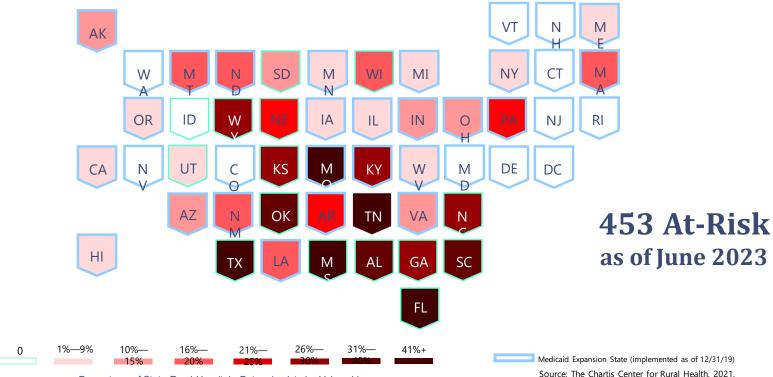
0- 6%- 11%- 16%- 21%- >25%
5% 10% 15% 20% 25%

Medicaid Expansion State (implemented as of 12/31/19)

Source: The Chartis Center for Rural Health, 2021.



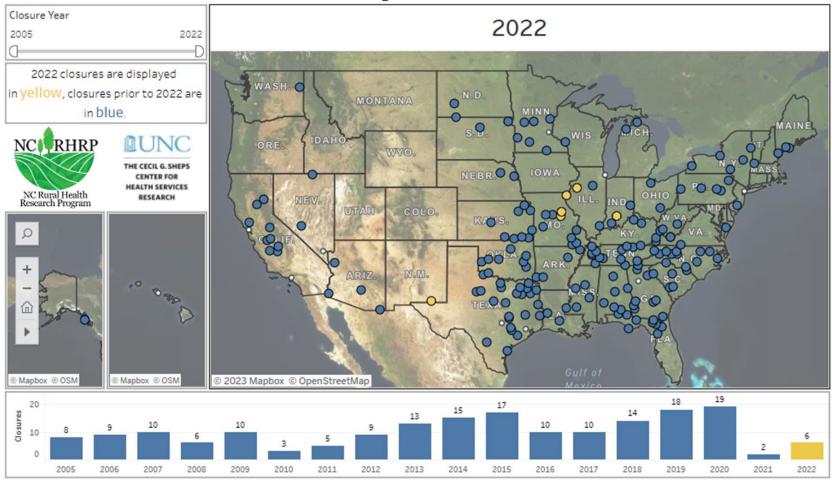
Rural Hospitals Vulnerable to Closure



Percentage of State Rural Hospitals Determined to be Vulnerable

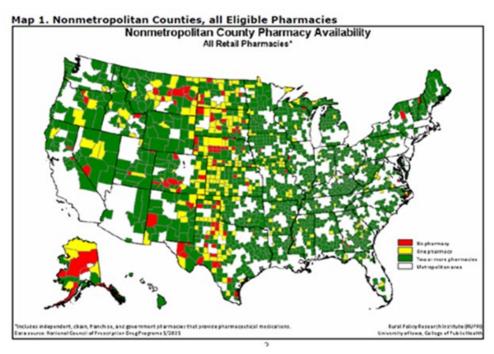


Rural Hospital Closures





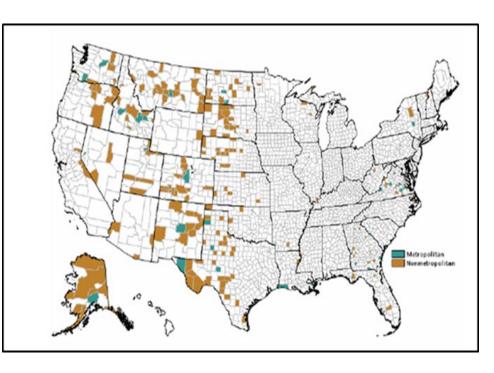
Rural Pharmacy Closures



- From 2003 2018, 1,231 independently owned rural pharmacies (16.1%) closed
- 630 rural communities with at least 1 retail pharmacy in 2003 had 0 in 2018



Rural Nursing Home Closures

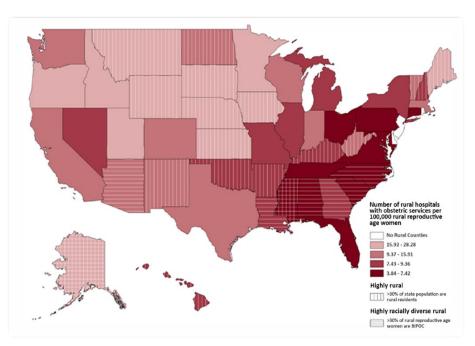


- 10% of rural counties are nursing home deserts
- From 2008-2018, 400 rural counties experienced at least 1 nursing home closure

https://rupri.public-health.uiowa.edu/publications/policybriefs/2021/Rural%20NH%20Closure.pdf



Maternity Deserts Nationwide



- 56% of rural counties lack hospital-based OB services
- Substantial state and regional variability
- Loss of hospital-based OB services is most prominent in rural communities:
 - With a high proportion of Black residents
 - Where a majority of residents are Black or Indigenous have elevated rates of premature
 death

https://rupri.public-health.uiowa.edu/publications/policybriefs/2023/Hospital%20System%20Participation%20and 3554 vices.pdf



Population Health Disparity



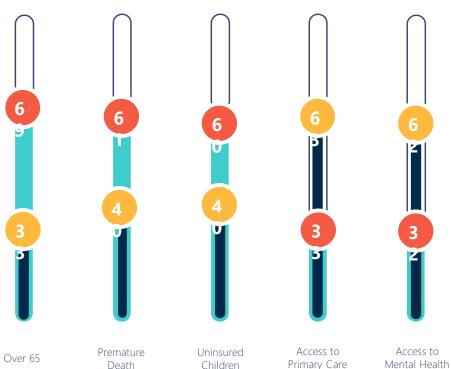
Rural



Urban

Source: The Chartis Center for Rural Health, 2021.

Percentile Ranking





Drivers behind rural workforce shortage

- COVID-19 burnout/exhaustion
- Baby Boomers are retiring
- Desire for flexible work schedules
- New options like remote work/digital opportunities
- Salary and benefit limitations
- Education opportunities limited
- Rural patients need more services
- Rural practice characteristics
- Rural communities lack spouse opportunities



The 2022 Budget and 2023 Budget: Workforce

Addressing rural workforce needs by tapping into other HRSA programs



National Health Service Corps and Nurse Corps

support primary care and mental health providers

> 6,000 serve in rural communities



Pre-doctoral Training in General, Pediatric, and Public Health Dentistry and Dental Hygiene

improves oral health care for those with complex conditions and special health care needs



Public Health Scholarships

\$39 Million available now with applications due June 1, 2022

Community Health Worker Training

\$226 million available now with applications due June 14th, 2022



Nurse Education, Practice, Quality and Retention; Advanced Nursing Education Workforce Program; Nurse Education, Practice, Quality and Retention and Nurse Practitioner Residencies:

A range of programs to support the training of nurses and broader nurse education needs.



Area Health Education Centers Program

builds a pipeline of trainees with experience in rural and underserved areas



Behavioral Health Workforce Development Programs

enhance training for professionals and paraprofessionals

52% gain experience in treating substance use disorders



Teaching Health Center Graduate Medical Education Program

trains in community-based outpatient settings

> 93% train in medically underserved or rural communities



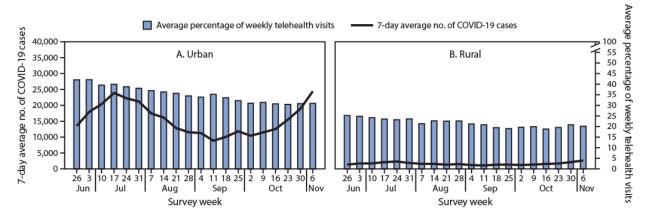
Telehealth During COVID-19

- CARES Act provided the largest expansion of telehealth flexibilities in history for the duration of the public health emergency.
 - Medicare to pay for telehealth services provided by a Federally Qualified Health Center (FQHC) or a Rural Health Clinic (RHC) (Sec. 3704).
- The administration, through the 1135 waiver process also enhanced telehealth access.
- Unfortunately, all notable telehealth provisions are tied to the end of the public health emergency.
- NRHA is adamant that telehealth provisions be extended beyond the duration of the public health emergency so rural providers and patients can continue an increased access to care.



2021 Rural vs. Urban

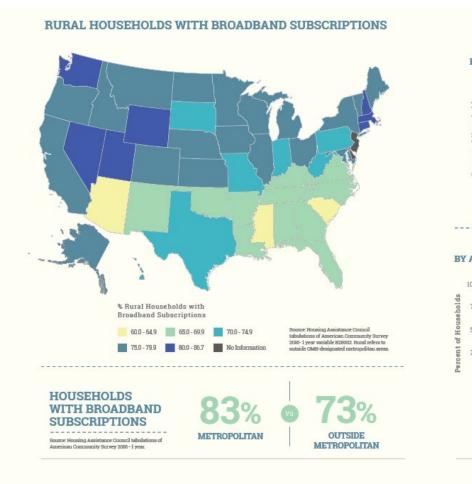
- Cohort study of 36 million Americans with private insurance
- 0.3% of contacts in 2019 to 23.6% of all contacts in 2020 (March-June)
- This represents a <u>79x increase</u>
- Rural-urban disparity





The Digital Divide in Rural America











amorgan@nrharural.org

@amorganrural (TWITTER)

A Cautionary Tale



Construction project exit leaves VCU on the hook for \$80M

Nick Thomas (Twitter) - Thursday, June 15th, 2023



Rapid management turnover, a lack of due diligence, and insufficient real estate expertise were among the reasons Richmond, Va.-based VCU Health failed to follow through with a downtown medical office project, according to a June 14 *Richmond BizSense* report.

Such findings emerged after a legal review lasting several months, according to the report. The aborted project has cost the health system at least \$80 million, including an approximate \$73 million payment to exit the deal.

The focus on initiating the deal was more about mission and values than it was finances, the report said, a conclusion interim CEO, Marlon Levy, MD, agreed with.

"Perhaps not enough emphasis was placed on the financial implications of the decisions made," he said. "One of the lessons is to lead with the mission, lead with the values but don't forget the finances."

VCU health officials have also blamed the pandemic for causing the project to blow way over budget.

Capital is Capital, Isn't It?



The process to build a new clinic facility is fundamentally the same regardless of where it is built:

- The Sources and Uses statement is your road map;
- You need site control with proper zoning/permitting;
- You need a good architect with health care experience (or a qualified space planning consultant);
- It will require a sound project budget with adequate contingencies;
- You need a quality/qualified General Contractor; and
- You have to monitor construction invoices and disbursements to say in budget.

BUT

There could be important detailed aspects that differ or present different challenges in rural areas vs urban or suburban areas.

Sources and Uses Statement



- It probably goes without saying, but the sources of project cash and the uses of project cash have to balance!
- Uses drives Sources so start by estimating the costs.
- The earlier the Uses projection, the greater the uncertainty and the higher the contingencies need to be.



Prepare for <u>lots</u> of iterations

Uses of Funds	
Real Estate Related Costs	J
Total Building Hard Costs	
Total FFE Costs	
Soft Costs	
Capitalized Interest	
Closing Costs, Fees & Reserves	
Total Uses of Funds	\$ -

Real Estate-related Costs



Site Control includes owning, leasing, conditional lease, conditional gift, etc.

When securing a site – make no assumptions

- Get a preliminary title report
 - <u>Looking for</u>: the owner has clean fee simple title, unreleased legacy liens, unpaid taxes, mineral rights, easements,
- Ask for the latest survey if one is available
 - <u>Looking for:</u> utility access, rights of way that may impinge on your development flexibility, access constraints, flood/wetland designations
- Get a Phase 1 environmental review
 - <u>Looking for</u>: REC's (Recognized Environmental Conditions), both on the record and as a result of a careful walk of the property-was it ever used as a illegal dump?
 - If there are RECs, you may need a Phase 2 (test boring, more expensive); Get this before you lease/buy so you aren't on the hook.
 - <u>Looking for</u>: evidence of RECs with remediation plan, or a FONSI (Finding of No Significant Impact)

Real Estate-Related Costs



Utility Access – Do an Inventory:

Water (city or well?)

• <u>Looking for</u>: volume & quality and keep in mind all your uses (if on a well, will you need a reservoir for fire-suppression (tank or pond)

Sewer – city or septic?

<u>Looking for</u>: soil percolation/leaching tests (if you need to add septic capacity).
That will drive the type and cost of the septic system you will need. Ask for (or contract for) a soils report. If the only adequate soils are under the building footprint – time to re-plan.

Power

- <u>Looking for</u>: distance to nearest transformer— cost to connect, above ground or underground?
- If underground are there crossing easement issues?
- Considering solar? Have a power study done. You can also run a report at PVWatts: https://pvwatts.nrel.gov/
- Gas

Phone - Internet/fiber

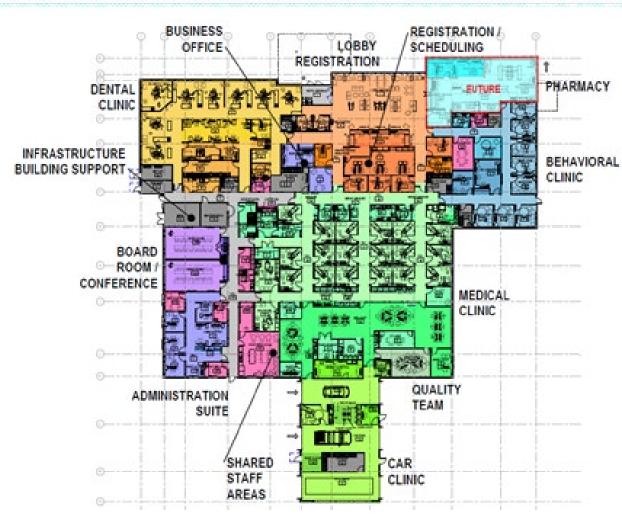
Desert Sage Health Centers, Mountain Home, ID



Hard Costs

CL Recent Projects: \$270 per sq.ft. to \$1,000 (!!) Variation due to:

- design,
- planned services,
- need to accommodate use during construction,
- rural/urban location,
- requirement for prevailing wages,
- sustainability factors,
- parking or other reasons to dig,
- contingencies, general inflation in building materials...



~ 31,000 square feet,~ \$22m = ~\$500/SQ FT for hard costs only

Sterling Health Solutions, KY





~27,000 square feet, ~\$7.3M; ~\$270/sq. ft. for hard costs, Mt. Sterling KY 2021



~9,500 square feet, ~\$3.M; ~\$320/sq. ft. for hard costs, Carlisle KY 2021

Hard Costs - Schedule of Values



General Requirements			
Sitework & Utilities			
Concrete and Masonry			
Structural Steel - Superstructure			
Waterproofing			
Exterior Siding			
Cabinetry and Millwork			
Doors, Windows, Hardware, Entrances & Storefro	onts		
Painting			
Walls, Ceilings			
Flooring and Tiles			
Roofing			
Elevators			-
Mechanical / HVAC			
Plumbing & Sprinklers			
Electrical & Fire Alarm		1	
Specialties, Site Furnishings, Signage			
Landscaping / Paving / Exterior Improvements			
Contractor's Contingency			
Owner's Contingency			
General Conditions			
General Liability Ins.			
GC Overhead & Profit (incl. pre-construction fee)			

Possible Hard Cost variations due to rural location:

- Availability of qualified subcontractors
- Distance to concrete batch plant
- Distance to material wholesalers
- Public services for snow removal, road maintenance

Soft Costs -



Architectural - local availability? Familiarity with medical buildings, space planner on staff?

Soils - Geotechnical Engineering (and archaeological?)

How far do you have to dig down and what might you find

Environmental

Appraisal

Financial Feasibility (uhh...that would be us!)

Zoning – don't assume and don't wait to find out

Permits – Possible issues include delays driven by:

- Lower level of technology in planning department
- Low staffing levels in planning department

Site Inspector - big coverage area for limited staff
Owner's Representative - available? qualified? cost?
Insurance & Bonding
Legal



Project Monitor

Sources of Project Cash



ces of Project Cash	
Bank/CDFI Loan*	
USDA Direct Loan (Community Facilities)*	
Hospital/Health System loans*	
Bridge Loan	
City Grants	
State Grants	
USDA Grants	
Foundation Grants	
HRSA Capital Grants	
Federal Earmark	
Other Philanthropy and Fundraising	
Pre-incurred Costs (only in NMTC)	
Health Center Cash	
New Markets Tax Credit Equity (Federal/State?)	
Total Sources of Project Ca	ısh

^{*} The formula here is: Total Uses – all non-loan sources = amount to borrow



Once you have some idea of the net loan required to equalize the projected Uses of Cash and Sources of Cash.

Then what?

Let's assume that the calculated total loan amount is above what you project as the center's **Debt Capacity***.

*You can find a useful Debt Capacity calculator on our website:

https://www.caplink.org/data-products/debt-capacity-calculator

When doing this calculation be sure to do it over a range of interest rates. Right now, 5%, 6%, and 7% are probably reasonable – if using USDA Community Facility funding, a lower fixed rate may be available as well as a longer amortization period.

USDA Guarantee vs. Direct Loan



Guarantee:

https://www.rd.usda.gov/sites/default/files/factsheet/508 RD FS RHS CFGuarantee
<u>pdf</u>
■ 80% guarantee of bank loan
☐ Allows borrower to secure credit that might not otherwise
access
Loan:
https://www.rd.usda.gov/sites/default/files/fact-sheet/508 RD FS RHS CFDirect.pdf
☐ Lowest rate, longest term
☐ May require documentation of inability to secure bank loan
☐ May need construction lender

USDA Community Facilities Programs – **Direct Loans and Loan Guarantees**



- Communities <20,000 residents
- FQHCs are eligible borrowers
- Long Loan Term: Maximum of 40 years (or useful life of asset)
- <u>Low fixed rates</u> set for the whole term (~4.25% as of today? but check with Rural Development through your state office)
- Priority point system based on population, median household income. Focus on small communities with a population of 5,500 or less
- Low-income communities having a median household income below 80% of the state nonmetropolitan median household income.
- No pre-payment penalties
- <u>You may need to prove the loan is not bankable</u>, and Direct Loans are structured as a <u>take-out of construction loan</u> after project completion (so you still need a bank)

https://www.rd.usda.gov/programs-services/community-facilities/community-facilities-direct-loan-grant-program

USDA Community Facilities Programs – **Grants**



75% of Eligible Project Costs if:

Population Maximum –<5,000; AND Median Household Income (MHI) < 60% of Statewide, non-metro MHI

55% of Eligible Project Costs if:

Population Maximum – 12,000 AND MHI < 70% Statewide, non-metro MHI

35% of Eligible Project Costs if:

Population Maximum – 20,000 AND MHI < 80% Statewide, non-metro MHI

15% of Eligible Project Costs if:

Population Maximum – 20,000 AND MHI < 90% Statewide, non-metro MHI

Community Facilities: Financial Feasibility Analysis



As of May 29,2020 directive re: Financial Feasibility Analysis evaluations for Community Facility **Applications**

•>**\$5** million loan request

- 5 years of audits and 3 years of demonstrated adequate debt coverage for existing + new debt
 - No examination opinion by CPA firm required

<\$5 million

No examination opinion required of FFS

53 © 2023, Capital Link www.caplink.org

Resources from Capital Link



- ☐ Business Plan Manual
- □ Scenario Worksheets
- ☐ Benchmarking Toolkit
- ☐ Debt Capacity Estimates
- ☐ Capital Project Work Plan Manual
- □ National Trends Reports
- □Cost of Care Bulletin
- ☐ Learning Collaboratives
- □ Recorded/Upcoming Webinars

Or don't DIY (3), contact us and we can help you walk through every step of the process





➤ Estimating Health Center Project Costs https://www.caplink.org/project-costs

- ➤ HRSA Health Center Facility Loan Guarantee Program Toolkit for Health Centers https://www.caplink.org/hrsa-loan-guarantee-program-toolkit-for-health-centers
- ➤ HRSA Health Center Facility Loan Guarantee Program Instructions https://bphc.hrsa.gov/sites/default/files/bphc/initiatives/hcf-lgp-instructions.pdf
- New Markets Tax Credits https://www.caplink.org/NMTC
- Spotlight on Capital Resources: Community Development Financial Institutions https://www.caplink.org/images/stories/Resources/publications/pub-spotlight-on-capital-resources-cdfls.pdf
- Spotlight on Capital Resources: Tax-Exempt Bonds https://www.caplink.org/images/stories/Resources/publications/pub-spotlight-on-capital-resources-tax-exempt-bonds.pdf
- Working with the USDA: Opportunities for Rural Federally Qualified Health Centers https://www.caplink.org/images/stories/Resources/publications/pub-working-with-the-usda-guide-for-health-centers.pdf
- Capital Link Client Case Studies https://www.caplink.org/resources/client-stories

Contact Us



Dave Kleiber

Senior Project Consultant, Capital Link dkleiber@caplink.org

Visit us online: www.caplink.org

- Learn more about our products and services
- Download our free publications and resources
- Register for upcoming webinars
- Sign up for our newsletter and email updates
- Check out our blog